Journal of Advances in Biology & Biotechnology

24(8): 47-57, 2021; Article no.JABB.76581 ISSN: 2394-1081

Relationship of Climatic Variables with Abundance of Indoor Mosquito Genera in Six Communities in Ekiti State, Nigeria

Omojola F. Olorunniyi^{1*}

¹Department of Zoology and Environmental Biology, Ekiti State University, Ado-Ekiti, Ekiti State, Nigeria.

Author's contribution

The sole author designed, analysed, interpreted and prepared the manuscript.

Article Information

DOI: 10.9734/JABB/2021/v24i830233 <u>Editor(s):</u> (1) Prof. Anil Kumar, Devi Ahilya University, India. <u>Reviewers:</u> (1) R. Valliappan, Annamalai University, India. (2) Chandima Sarani Sepalage, University of Colombo, Sri Lanka. Complete Peer review History: <u>https://www.sdiarticle4.com/review-history/76581</u>

Original Research Article

Received 05 September 2021 Accepted 10 November 2021 Published 16 November 2021

ABSTRACT

Understanding the relationship between climate variables and mosquito abundance is an important factor to determine parasite activity levels and disease risk since various mosquito genera are vectors of parasitic diseases. This necessitated the investigation of relationship between climatic variables and mosquito abundance in Ekiti State, Nigeria with reference to six selected communities. Adult mosquitoes were collected indoor for twelve months in these communities using light traps. The abundance of collected mosquitoes was related with climatic variables (rainfall, relative humidity and temperature). One thousand two hundred and seventeen (1217) adult mosquitoes were collected indoor in all the communities. The population of the mosquito genera was significantly higher (P=0.01) in rainy season than dry season. Average rainfall showed a strong relationship (R^2 = 0.751) with Anopheles abundance but relationship was weak for both Culex (R^2 = 0.236) and Aedes (R^2 = 0.042). The relationship of relative humidity and average temperature with abundance of mosquito genera was generally weak. Since the abundance of mosquito genera was higher in all the communities during rainy season than dry season it will be more appropriate to control mosquitoes in the communities during the rainy season.



^{*}Corresponding author: E-mail: omojola.olorunniyi@eksu.edu.ng;

Keywords: Climate variables; mosquito abundance; Ekiti; anopheles; culex; aedes.

1. INTRODUCTION

Climatic factors affect adult mosquito abundance by altering the quality and quantity of breeding habitats. The relationship between climate variables and mosquito abundance provide important information to determine parasite activity levels and disease risk [1,2]. A number of studies have used environmental temperature (sometimes together with rainfall and/or humidity) to develop maps representing spatial and/or temporal variation in transmission risk of mosquito borne diseases especially malaria infection [3]. This is because various species of mosquitoes act as vectors for parasitic and viral diseases. For instance, Aedes contains several species that transmit arboviruses, including yellow fever, dengue, chikungunya, Rift Valley fever and Zika viruses. Culex has various species that transmit microfilaria (Wuchereria bancrofti) and flavi viruses while various species of Anopheles transmit malaria parasites (Plasmodium), W. bancrofti and arboviruses [4]. This study becomes necessary in Ekiti State of Nigeria as the information regarding climate and mosquito abundance is obviously lacking. Having good understanding of this information will be very useful for the control of mosquitoes in the State.

In order to develop efficient mosquito vector control programs there is need to have information on the seasonal prevalence of the mosquito fauna [5]. A proper understanding of the relationship between rainfall and the abundance of mosquito vectors for instance, has helped to develop a feasible vector control program [5,6]. Rainfall and temperature provide essential mosquito life history traits such as transmission intensity which include mosquito development rate, biting rate and the survival rate [3]. Rainfall and temperature are the proxy variables that have been representing the density level of mosquitoes [7]. Rainfall and temperature affect the development of larvae in the aquatic environment and the survival of adult mosquitoes [8]. This work was initiated with the objectives to investigate the relationship between climatic variables (mainly rainfall, average temperature and relative humidity) and mosquito abundance in Ekiti State, Nigeria with reference to six communities serving as study areas. Ekiti is one of the 36 states in Nigeria and the State has communities that range from peri-urban to rural areas. Therefore, six communities consisted of three peri-urban and three rural areas were selected for this study. The communities were Iye, Ewu, Iyin, Eyio, Agbado and Ilupeju-Ijan. A study involving prevalence of malaria parasite infection had earlier been carried out in these communities [9].

2. MATERIALS AND METHODS

2.1 Selection of Study Communities

method for selection of the study The communities had been fully described in the early study [9]. The six study communities were selected through a multi-stage sampling method in which one peri-urban and one rural area were selected from each of the three Senatorial Districts of Ekiti State. Senatorial District is a geopolitical division that exists in every state of Nigeria. The criteria for categorizing the communities into peri-urban and rural were based on the reports of Ayorinde and Agbodike [10,11]. Table 1 shows the study communities and their coordinates. Ekiti state covers about 6,384 km² and had an estimated population of 2,398,957 [12]. The State has a sub-equatorial type climate with one dry season (November -April) and only one rainy season (May - October). The people from these communities were predominantly Yoruba ethnic group and majority of the people engage in farming activities.

Senatorial District	LGA	Community	Coordinates
Ekiti North	llejemeje	lye (Periurban)	N07°57.182' E005°13.881'
		Ewu (Rural)	N07°55.822' E005°10.821'
Ekiti Central	Irepodun	lyin (Periurban)	N07°39.513' E005°09.365'
		Eyio (Rural)	N07°43.583' E005°10.771'
Ekiti South	Gbonyin	Agbado (Periurban)	N07°35.348' E005°31.261'
	-	llupeju-Ijan (Rural)	N07°34.389' E005°24.303'

Table 1. The six study communities in Ekiti State, Nigeria

Adult mosquitoes were collected from the rooms of the volunteers for twelve months in the study communities from July 2017 to June 2018. The households within the area were divided into sections to generate sampling frames for the random selection of houses representative of the area. A house was selected in each section of the divisions. Mosquitoes were collected using miniature Centre for Disease Control (CDC) light traps (Model 512; John W. Hock Company, Gainesville, FL, USA). The miniature CDC light traps were positioned indoors next to a person sleeping under a treated bed net in the randomly selected households in each community. The trap was positioned with the light bulb few centimetres above the floor at the foot end of the person under the bed net. Traps were set for two consecutive days in every month at 7:00 PM and removed at 7:00 AM the following morning [13]. When it was not possible to set the trap in the intended house, it was moved to the nearest similar house. The captured mosquitoes were sorted into sexes and various genera using morphological keys [14].

2.3 Obtaining of Monthly Metrological Data

The monthly meteorological data mainly rainfall, relative humidity and average temperature of the study communities during the time of mosquito collections were obtained from Nigeria Meteorological Agency (NIMET), Abuja, Nigeria.

2.4 Statistical Analysis

Data were analyzed with SPSS version 20 and statistical analyses involved were descriptive, chi-square and regression. A probability value (p-value) of P < 0.05 was regarded as significant for chi-square.

3. RESULTS

3.1 Population of Indoors Mosquitoes in the Study Communities

One thousand two hundred and seventeen (1217) adult mosquitoes were collected indoors in all the six study communities for twelve months (Table 2). The female mosquitoes were 98.1% while males were 1.9%. The mosquito genera collected were *Culex* (61.7%), *Anopheles* (35.6%) and *Aedes* (2.7%). The population of mosquito genera in the respective communities

is shown in Fig. 1. The highest number of *Culex* was collected at Ewu a rural community in Ekiti North, while highest numbers of *Anopheles* and *Aedes* were collected at Ilupeju-Ijan a rural community in Ekiti South. The population of the mosquito genera was significantly higher (P=0.01) in rainy season than dry season (Fig. 2).

3.2 Climatic Variables and the Population of Mosquito Genera in the Study Communities

The average rainfall of the study communities showed a strong relationship ($R^2 = 0.751$) with the total abundance of Anopheles mosquitoes collected in the communities (Figs. 3 and 4). A unit increase in the amount of rainfall resulted to 0.263 increase in the number of Anopheles mosquitoes. R^2 = 0.751, shows that about 75% of the variation in the number of Anopheles mosquitoes is predictable from the amount of rainfall while the remaining 25% was due to other factors. However, the relationship of average rainfall with the total abundance of both Culex mosquitoes (R^2 = 0.236) and Aedes mosquitoes $(R^2 = 0.042)$ was weak. A unit increase in the amount of rainfall resulted to 0.138 and 0.006 increase in the number of Culex and Aedes mosquitoes respectively. About 23.6% and 4.2% of the variation in the number of Culex and Aedes mosquitoes are respectively predictable from the amount of rainfall. The relationship of the total abundance of mosquito genera with average relative humidity is shown in Figs. 5 and 6. The relationship was not strong enough for both Anopheles (R^2 = 0.379) and Culex (R^2 = 0.302) and very weak for Aedes (R^2 = 0.015). About 37.9%, 30.2% and 1.5% of the variation in the number of Anopheles, Culex and Aedes mosquitoes are respectively predictable from the average relative humidity. A unit increase in the average relative humidity resulted to 2.007, 1.68 and 0.039 increase in the number of Anopheles, Culex and Aedes mosquitoes respectively. Meanwhile, the relationship between the total abundance of the mosquito genera in the communities and the average temperature was generally weak (Figs. 7 and 8). Anopheles (R^2 = 0.056), Culex (R^2 = 0.233) and Aedes (R^2 = 0.007). About 5.6%, 23.3% and 0.7% of the variation in the number of Anopheles, Culex and Aedes mosquitoes are respectively predictable from the average temperature. There was inverse relationship between the average temperature and abundance of Anopheles and Culex mosquitoes (Fig. 8 a & b).

Olorunniyi; JABB, 24(8): 47-57, 2021; Article no.JABB.76581

Mosquito genera	Male	Female	Number collected
Culex	18 (2.4%)*	733 (97.6 %)*	751(61.7 %)**
	(78.3 %)**	(61.4 %)**	
Anopheles	5 (1.2 %)*	428(98.8 %)*	433(35.6 %)**
	(21.7%)**	(35.8%)**	
Aedes	0 (0.0 %)*	33 (100 %)	33(2.7 %)**
	(0.0 %)**	(2.8 %)**	
	23 (1.9 %)	1194 (98.1 %)	1217

Table 2. Indoor mosquito genera collected in the study communities



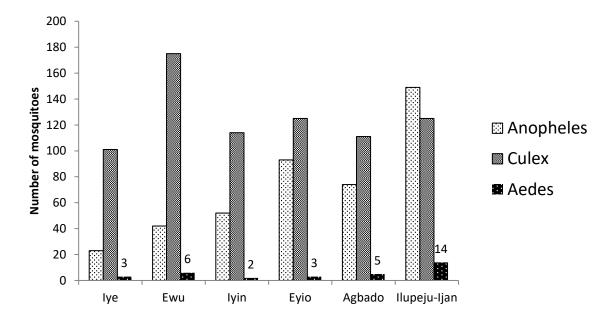
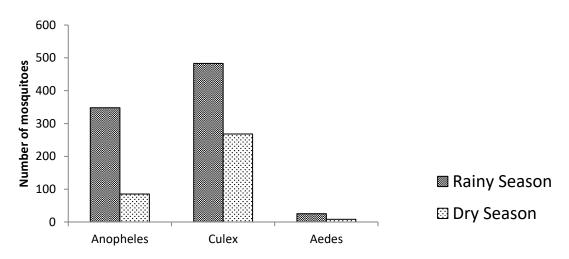
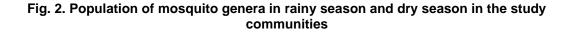


Fig. 1. Population of mosquito genera collected in the study communities





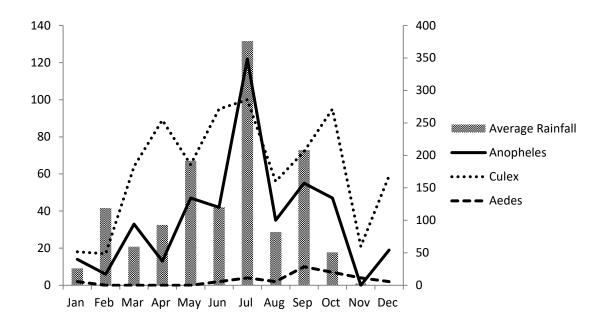
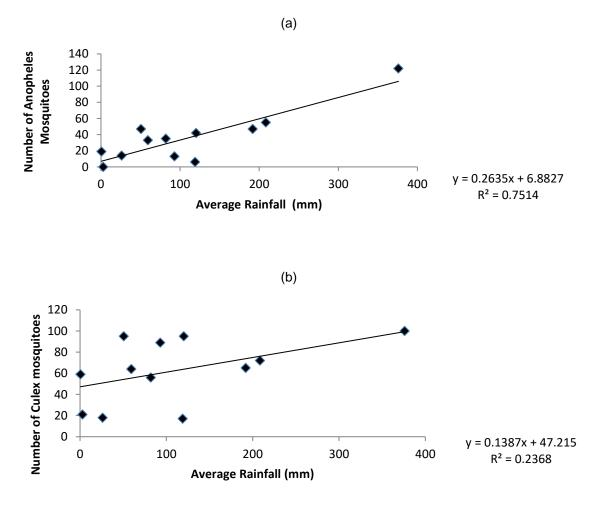


Fig. 3. Chart showing average rainfall and abundance of indoor collected mosquitoes in the study communities



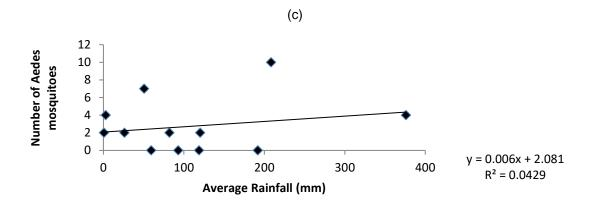


Fig. 4. Relationship between average rainfall and abundance of indoor collected mosquitoes in the study communities in Ekiti State

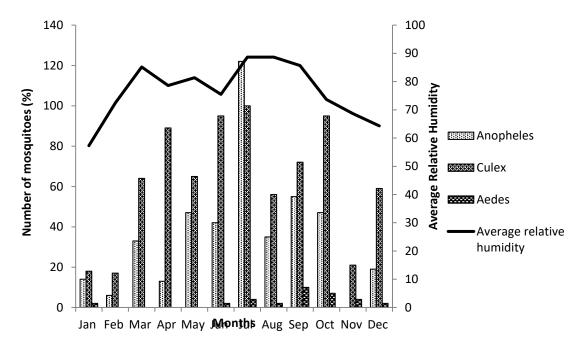
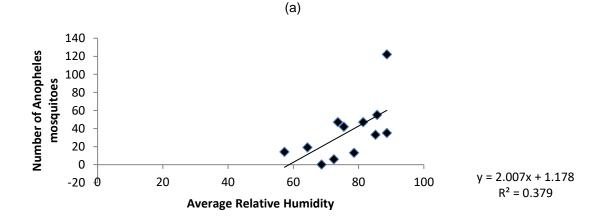


Fig. 5. Chart showing average relative humidity and abundance of indoor collected mosquitoes in the study communities



52

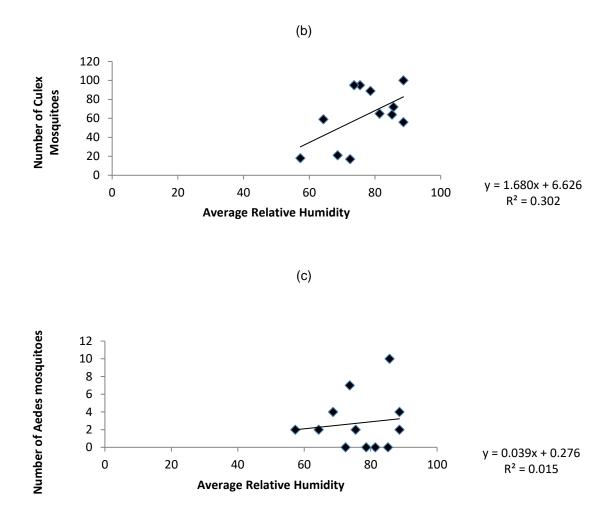


Fig. 6. Relationship between average relative humidity and the abundance of indoor collected mosquitoes in the study communities in Ekiti State

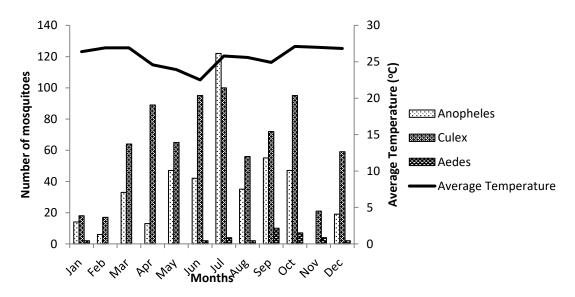


Fig. 7. Chart showing average temperature and abundance of indoor collected mosquitoes in the study communities

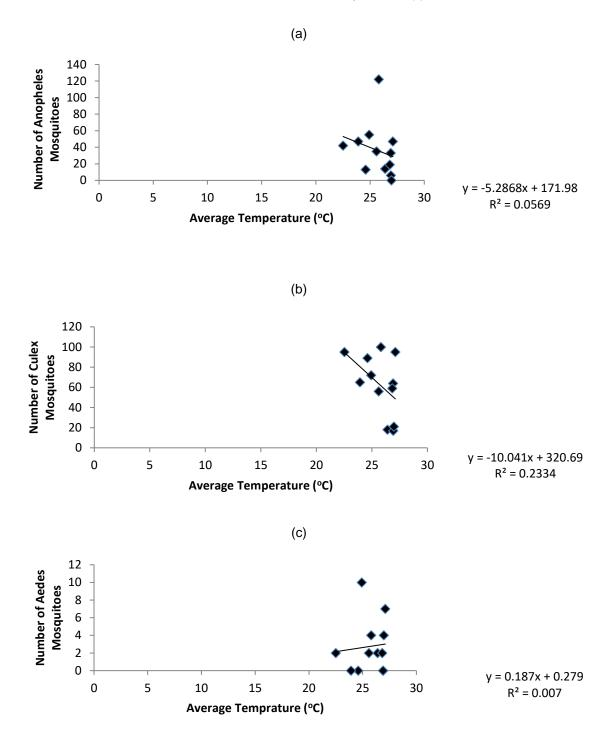


Fig. 8. Relationship between average temperature and the abundance of indoor collected mosquitoes in the study communities in Ekiti State

4. DISCUSSION

The aim of this research was to identify the climatic variables that affect the abundance of mosquito genera in Ekiti State, Nigeria. This will form part of baseline data that could be useful for the seasonal control of mosquito vectors in Ekiti State. Number of mosquitoes sampled was correlated with climatic variables mainly, rainfall, temperature and relative humidity. Rainfall was the major climatic factor that affected the population of *Anopheles* mosquitoes. This could be connected with the breeding of *Anopheles* mosquitoes as they often breed in a natural

environment containing clean water created by incessant rains [15]. However, some larvae of Anopheles gambiae s.l. have been reported in organically polluted water containing human faeces, oil from refinery and sewage pond indicating that Anopheles can as well breed in dirty water [16]. The higher prevalence of malaria parasite infection recorded during rainy season than the dry season in these communities [9] must be due to the population of Anopheles mosquitoes (the vectors of malaria parasites) which was higher in the rainy season than the dry season. Temperature appeared not to have a significant relationship with the abundance of genera in these communities. mosquito However, moderate relationship existed between relative humidity and the population of Anopheles and Culex mosquitoes.

Culex mosquitoes were the most abundant mosquito genera in this study. This could be understood from the biology of the insect. Culex breed in all types of water collections including temporary or permanent stagnant water bodies such as drains, septic tanks, wet pit latrines, organically polluted sites and puddles [17], and these breeding sites are found in all these communities throughout the year. Kitching [18] gave some of the breeding sites of various mosquito genera in his study. Various authors have also reported physico-chemical parameters where mosquito larvae can develop and survive in Nigeria [19,20,21]. The higher population of Culex than Anopheles in this study was contrary to the findings of Amaechi et al. [22] where Anopheles mosquitoes were reportedly higher in population density than Culex. However, low population of Aedes mosquitoes agreed with their findings. The very low population of Aedes mosquitoes collected in this study could not have been unconnected with the time of collection which was in the night, whereas, Aedes are known to be active and bite during the day time and seldomly seen in the night [23].

5. CONCLUSION AND RECOMMENDA-TION

Generally, there was a higher abundance of mosquitoes during rainy season than dry season in the study communities, thereby, suggesting that rainfall was favourable to support the continual breeding and survival of mosquitoes in these communities. Therefore, the control of mosquito borne diseases that involved vector control will be more appropriate in these Olorunniyi; JABB, 24(8): 47-57, 2021; Article no.JABB.76581

communities and probably in other areas of Ekiti State during the rainy season.

DISCLAIMER

The products used for this research are commonly and predominantly use products in our area of research and country. There is absolutely no conflict of interest between the authors and producers of the products because we do not intend to use these products as an avenue for any litigation but for the advancement of knowledge. Also, the research was not funded by the producing company rather it was funded by personal efforts of the authors.

CONSENT

The consents of volunteers whose rooms were used for the collection of mosquitoes were obtained after the aim of the study had been explained to them.

ETHICAL APPROVAL

Ethical approval to conduct this research was obtained from Ethics and Research Committee of Ekiti State University Teaching Hospital, (EKSUTH/A67/07/002) Ado-Ekiti, Ekiti State, Nigeria.

ACKNOWLEDGEMENTS

The author thanks all the members of communities who allowed their rooms to be used for the collection of mosquitoes.

COMPETING INTERESTS

Author has declared that no competing interests exist.

REFERENCES

- Wegbreit J, Reisen WK. Relationships among weather, mosquito abundance, and encephalitis virus activity in California: Kern County 1990–98. J Am Mosq Contr Assoc. 2000;16:22–27.
- Rosa-Freitas MG, Tsouris P, Peterson AT, Hon'orio NA, Barros FS, de Aguiar DB, GurgelHda C, de Arruda ME, Vasconcelos SD, Luitgards-Moura JF. An ecoregional classification for the state of Roraima, Brazil: the importance of landscape in

malaria biology. Mem Inst Oswaldo Cruz. 2017;102 (3):349–357.

- 3. Blanford JI, Blanford S, Crane RG, Mann ME, Paaijmans KP, Schreiber KV, Thomas MB. Implications of temperature variation for malaria parasite development across Africa. Scientific Reports 3. 2013;Article number:1300.
 - DOI: 10.1038/srep01300
- Tandina F, Doumbo O, Yaro AS, Traoré SF, Parola P, Robert V. Mosquitoes (Diptera: Culicidae) and mosquito-borne diseases in Mali, West Africa. Parasites and Vectors. 2018;11:467.
- Alten B, Bellini R, Caglar SS, Simsek FM, Kaynas S. Species composition and seasonal dynamics of mosquitoes in the Belek region of Turkey. J Vector Ecol. 2000;25:146–154.
- Bashar K, Tuno N. Seasonal abundance of Anopheles mosquitoes and their association with meteorological factors and malaria incidence in Bangladesh. Parasites and Vectors. 2014;7:442. DOI: 10.1186/1756-3305-7-442
- Lin TH, Lu LC. Population fluctuation of *Culex tritaeniorhynchus* in Taiwan. Chinese J Entomol. 1995;15:1–9.
- 8. McMichael AJ, Haines A, Slooff R, Kovats S. Climate change and human health: an assessment prepared by a task group on behalf of the World Health Organization, the World Meteorological Organization and the United Nations Environment Programme. Redhill: Horley Studios. 1996;297.
- Olorunniyi OF, Idowu OA, Idowu AB, Pitan OR, Babalola AS. Malaria parasite infection in some periurban and rural communities in Ekiti State, Nigeria. 2019;JABB22(3):1-11.
- Ayorinde D. Controlling development at the urban fringe: A case study of Ibadan, Nigeria. In: Urban Management and Urban Violence in Africa, by I.O. Albert, J. Adisa, T. Agbola, and G. Herault, IFRA-Ibadan. 1994;2(ed).
- 11. Agbodike CC. Population growth and the dilemma of rural life and economy in Nigeria. 2010;UJAH11(1):1-21.
- 12. ESN. Population figures and projections by towns and villages 2007-2013 in Ekiti State of Nigeria. Produced by Department of Population Activities, Research and Statistics, Ministry of Budget and Economic Planning, Ado-Ekiti, Ekiti State of Nigeria; 2006.

- Kilama M, Smith DL, Hutchinson R, Kigozi R, Yeka A, Lavoy G, Kamya MR, Staedke SG, Donnelly MJ, Drakeley C, Greenhouse B, Dorsey G, Lindsay SW. Estimating the annual entomological inoculation rate for Plasmodium falciparum transmitted by Annopheles gambiae s.l. using three sampling methods in three sites in Uganda. 2014;Malar J13:111.
- Gillies MT, Coetzee M. A supplement to the Anophelinae of Africa south of the Sahara (Afro-tropical region). Johannesberg. Publication South Africa Inst Med Res 55. 1987;1-146.
- 15. Bates M. The natural history of mosquitoes. Nwe York. 1949; The Macmillan Company.
- Sattler M, Mtasiwa D, Kiama M, Premji Z, Tanner M, Killeen G, Lengeler C. Habitat characterization and spatial distribution of Anopheles sp. mosquito larvae in Dar es Salaam (Tanzania) during an extended dry period. 2005;Malar J4(1):4. pmid:15649333.
- Nchoutpouen E, Talipouo A, Djiappi-Tchamen B, Djamouko-Djonkam L, Kopya E, Ngadjeu CS, Doumbe-Belisse P, Awono-Ambene P, Kekeunou S, Wondji CS, Antonio-Nkondjio C. Culex species diversity, susceptibility to insecticides and role as potential vector of Lymphatic filariasis in the city of Yaoundé, Cameroon. Plos/Neglected tropical diseases; 2019.

DOI: org/10.1371/journal.pntd.0007229

- Kitching RL. Food webs in phytotelmata: Bottom-up and "top-down" explanation for community structure. Annu Rev Entomol. 2001;46:729-760.
- Okorie TG. The breeding site preferences of mosquitoes in Ibadan. Nigeria.Niger J Entomol. 1978;1:71-80.
- Oyewole IO, Momoh OO, Anyasor GN, Ogunnowo AA, Ibidapo CA, Oduola OA, Obansa J B, Awolola TS. Physicochemical characteristics of Anopheles breeding sites: Impact on fecundity and progeny development. African Journal of Environmental Science and Technology. 2009;3(12):447-452.
- Amawulu E, Commander T, Amaebi A. Effect of physicochemical parameters on mosquito larva population in the Niger Delta University Campuses, Bayelsa State, Nigeria. 2020; Int J of Zool Res. 2020;16(2):63-68. DOI: 10.3923/ijzr.2020.63-68

Olorunniyi; JABB, 24(8): 47-57, 2021; Article no.JABB.76581

- 22. Amaechi EC, Ukpai OM, Ohaeri CC, Ejike UB, Irole-Eze OP, Egwu O, Nwadike CC. Distribution and seasonal abundance of Anopheline mosquitoes and their association with rainfall around irrigation and non-irrigation areas in Nigeria. Cuadernos de Investigación UNED. 2018; 10(2):267-272.
- Aïkpon R, Dramane G, Klotoé JR, Brettenny M, Lawani Y, Aïkpon G, Yadouléton A. Assessment of population dynamics and biting trends of Aedes aegypti in northern Benin: Public health implications. Int J Mosq Res. 2019;6(2):19-23.

© 2021 Olorunniyi; This is an Open Access article distributed under the terms of the Creative Commons Attribution License (http://creativecommons.org/licenses/by/4.0), which permits unrestricted use, distribution, and reproduction in any medium, provided the original work is properly cited.

Peer-review history: The peer review history for this paper can be accessed here: https://www.sdiarticle4.com/review-history/76581